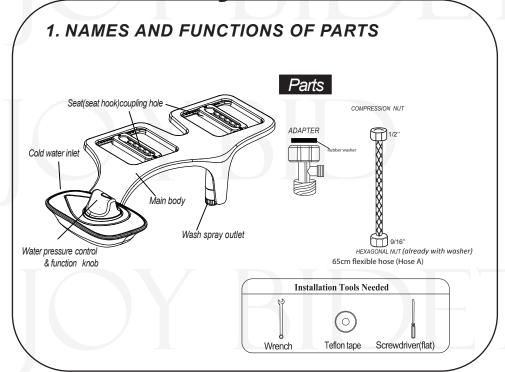
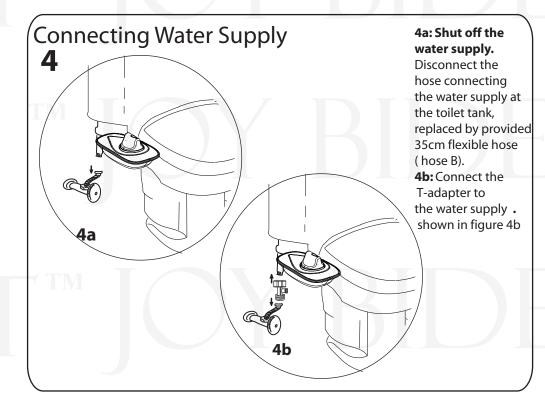
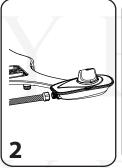
JOY BIDET™ C-2 SC[™] Assembly Instruction







Remove the seat by unscrewing the seat.



Connect the hose A to the bidet, without over tightening it



Place the bidet on the toilet. Align the seet coupling holes.



Screw the seat back on to the bidet and the toilet.

